

Financial Year End 2011

Results Presentation to Investors and Analysts







Disclaimer

The information presented herein is based on sources which Access Bank Plc (the "Bank") regards dependable. This presentation may contain forward looking statements.

These statements concern or may affect future matters, such as the Bank's economic results, business plans and strategies, and are based upon the current expectations of the directors. They are subject to a number of risks and uncertainties that might cause actual results and events to differ materially from the expectations expressed in or implied by such forward looking statements. Factors that could cause or contribute to differences in current expectations include, but are not limited to, regulatory developments, competitive conditions, technological developments and general economic conditions. The Bank assumes no responsibility to update any of the forward looking statements contained in this presentation.

The information should not be interpreted as advice to customers on the purchase or sale of specific financial instruments. Access Bank Plc bears no responsibility in any instance for loss which may result from reliance on the Information.

Access Bank Plc hold copyright to the Information, unless expressly indicated otherwise or this is self-evident from its nature. Written permission from Access Bank Plc is required to republish the information on Access Bank or to distribute or copy such information. This shall apply regardless of the purpose for which it is to be republished, copied or distributed. Access Bank Plc's customers may, however, retain the Information for their private use.

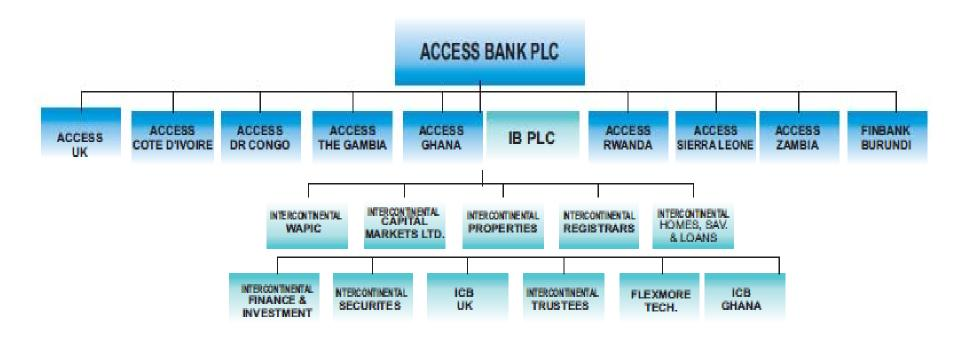
Transactions with financial instruments by their very nature involve high risk. Historical price changes are not necessarily an indication of future price trends. Investors are encouraged to acquire general information from Access Bank Plc or other expert advisors concerning securities trading, investment issues, taxation etc in connection with securities transactions.

The Information contained in this presentation is subject to, and must be read in conjunction with, all other publicly available information, including, where relevant any fuller disclosure document published by the Bank. Any person at any time acquiring the securities must do so only on the basis of such person's own judgment as to the merits of the suitability of the securities for its purposes and only on such information as is contained in public information having taken all such professional or other advice as it considers necessary or appropriate in the circumstances and not in reliance on the information contained herein. The information is not tailored for any particular investor and does not constitute individual investment advice.

Agenda

- >>> About Access Bank
- >>> Operating Context
- >>> 2011 Financial Performance Review
- >>> Update on Business Combination
- >>> Outlook For 2012

About Access Bank



Parent Company : Access Bank Plc licensed by CBN as a Commercial Bank (International scope of operations)

No of Employees : 10,164 staff (3,152 Professional, 7,012 Non Professional)

Credit Rating : BBB / A- / BBB-


(Agusto/S&P(nga)/Fitch(nga))

Channels : 348 Business Offices

1,600 ATMs, 3,800 POS

Share Capital : Paid up share capital of N11.44 billion (22.9 billion ordinary shares of 50 kobo issued)

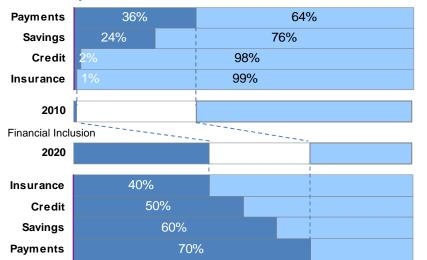
The Nigerian Banking Industry still in growth mode...



Total Industry Asset Total Industry Deposit No of Banks 20 13 11 24 21 2005 2009 Q3 2011

Products Penetration





Picture in 2020

Comments

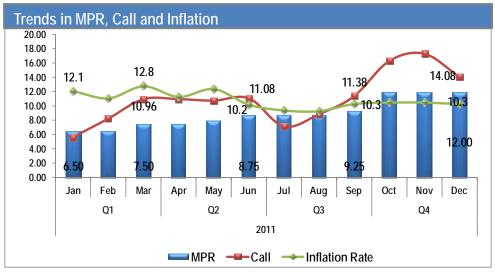
- Strong regulatory regime focussed on corporate governance, risk management, transparency and consumer protection
- Regulators are keen on cultivating a safer environment for investors
- There is potential high growth in the Nigerian banking industry due to the current level of financial inclusion across the primary products
- Total Asset and Deposit for the industry has grown despite the reduction in number of banks due to consolidation
- >>> There is significant upside potential for Investors in a consolidated Industry

Source: Roland Berger Report, CBN Economic Reports

Agenda

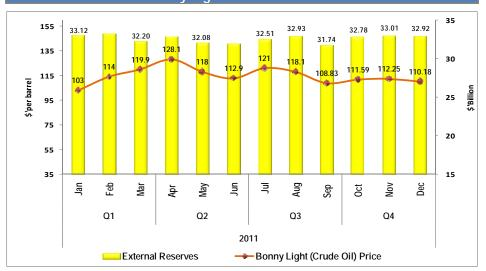
- >>> About Access Bank
- >>> Operating Context
- >>> 2011 Financial Performance Review
- >>> Update on Business Combination
- >>> Outlook For 2012

Domestic economy has maintained strong growth momentum...



Source: CBN, FMDA, NBS & Access Economic Intelligence

External Reserves & Bonny Light Crude Oil Price



Domestic Economy & The Banking Industry

- Solution (Signature) GDP grew by 8.68% in Q4 from 7.40% recorded in Q3 2011.
- Reserves reached year-high of US\$35.91billion in early August but declined thereafter due to CBN's drawdown activities to fund the Naira.
- MPR raised by a total of 575bps to 12% from 6.25% at year start signaling upward rate movement
- Inflation moderated to 10.3% by year end. Inflation concerns still linger due to expansionary fiscal stance
- We be a supply in Q3 2011 grew by 12% YoY and 3.6% QoQ driven by rise in domestic credit, foreign assets and other assets of the banking system

Agenda

- >>> About Access Bank
- >>> Operating Context
- >>> 2011 Financial Performance Review
- >>> Update on Business Combination
- >>> Outlook For 2012

Group Financial Highlights – FYE 2011

Profitability

- ✓ Gross Earnings: ₩138.9bn, up by 53% yoy (Dec. 10: ₩91.1bn)
- ✓ Operating Income: ₩101.9bn, up by 47% yoy (Dec. 10: ₩69.5bn)
- ✓ Operating Expense: ₩74.2bn, up by 53% yoy (Dec. 10: ₩48.6bn)
- ✓ PBT: ₩20.3bn up by 26% yoy (Dec. 10: ₩16.2bn)
- ✓ PAT: ₩16.7bn up by 49% yoy (Dec. 10: ₩11.2bn)
- ✓EPS: 88K (Dec. 10:63K)
- ✓ Net Interest margin: 8.3% (Dec 10: 7.3%)
- ✓ Cost to Income ratio: 73% (Dec. 10: 70%)
- ✓ After tax ROAE: 9% (Dec. 10: 6.4%)

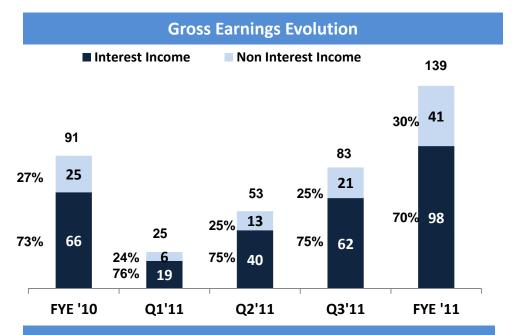
Conservative Balance Sheet

- ✓ Loans and Advances at ₩583bn, up by 1% yoy (Sept 11: ₩579bn)
- ✓ Total Assets: ₩1.6trn, up by 55% yoy (Sept 11 : ₩1.03trn)
- ✓ Customer deposits at ₩1.1trn up by 70% yoy (Sept 11 : ₩647bn)
- ✓ Capital Adequacy Ratio: 21% (Sept 11: 23%)
- ✓ Liquidity Ratio: 72% (Sept 11 : 34.6%)
- ✓ Loans to Deposit: 50% (Sept 11 : 84.7%)
- ✓ NPL Ratio: 9.3% (Sept 11:8%)

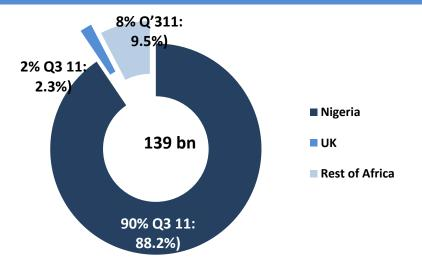
Strong Earnings Performance

₦ millions	Group FYE 2011	Group FYE 2010	Change YoY(%)	Bank FYE 2011	Bank FYE 2010	Change YoY(%)
Gross Earnings	138,949	91,142	53	96,234	79,065	22
Net Interest Income	60,578	44,166	37	48,326	39,850	21
Other Income	41,332	25,355	63	20,463	19,677	4
Operating Income	101,910	69,521	47	68,789	59,526	16
Operating Expense	(74,191)	(48,644)	53	(38,965)	(38,797)	0
Operating Profit	27,719	20,877	33	29,824	20,729	44
Gross Provision	(21,601)	(12,844)	68	(20,519)	(9,839)	109
Recoveries	12,430	8,136	53	6,846	6,779	1
Profit Before tax	20,301	16,169	26	16,017	17,669	-9
Profit After Tax	16,708	11,068	51	13,660	12,931	6

Gross Earnings growth driven by ICB acquisition, Loan growth and Improved yields



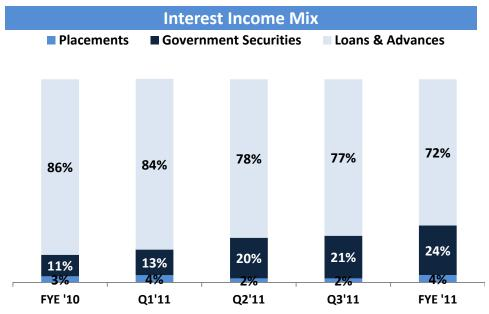
Gross Earnings by Geography

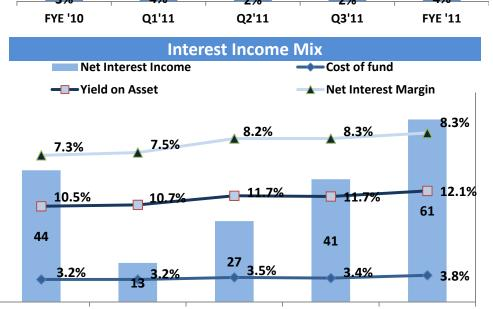


Comments

- >>> Earning was up 52% YoY, this was driven by a 48% growth in Interest Income and 63% growth in non interest Income
- >>> 48% growth in Interest Income derived from:
 - >>> Loan book growth of 28% YoY and repricing of risk in a rising interest rate environment
 - >>> Growth in Government securities book of 314% YoY from ICB acquisition.
- >>> 63% growth in non interest income derived from:
 - Growth in FX Income of 127% YoY
 - >>> Fees & Commission driven by larger loan book and financial advisory mandates
 - Non interest income has started to benefit from increased transaction volume on the account of significant growth in retail type customers
- Drive to scale up retail account activity in order to enhance transaction banking income

Sustained NIM driven by efficient Asset and Liability Management



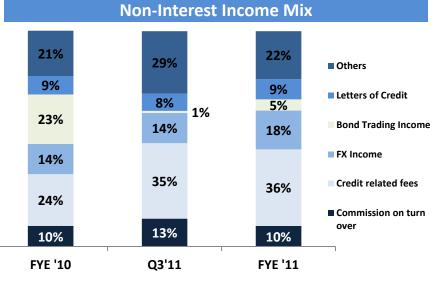


Q2'11

03'11

FYE '10

01'11



******Included in Other Income are: Other fees and commission, Handling Commission and Remittance fees, Gain on disposal of fixed assets etc

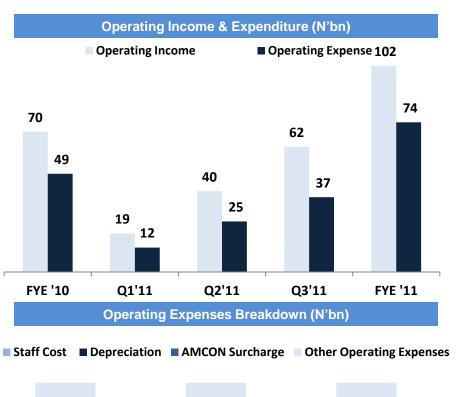
Comments

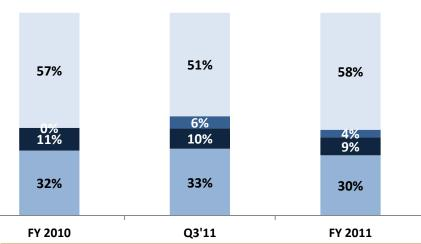
- NIM sustained through aggressive drive to lower cost of fund and efficient Asset / Liability management
- Sought opportunity to expand our yield by growing higher yielding foreign currency securities and corporate bonds

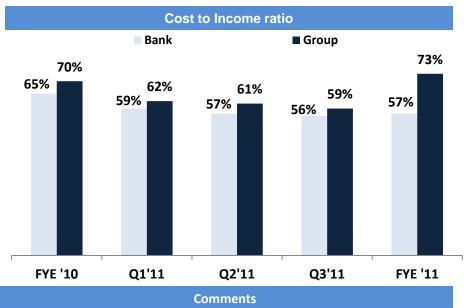
12 March 2012 FYE 2011 Results Presentation Access Bank plc

FYE '11

Temporary decline in cost efficiency ratio due to acquisition



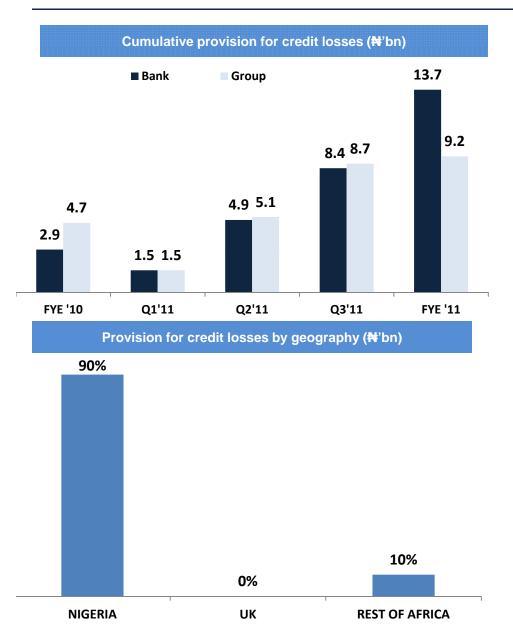




- >>> Cost of Income was exacerbated by cost of ICB in the last quarter of 2011 financial year
- Access Bank cost flat YoY, cost to income ratio increased by 1% from 56% to 57%
- Steps already taken to address the group cost to income ratio are:
 - >>> Branch Rationalization
 - >>> Staff Rationalization
 - >>> Resource Optimisation
 - >>> Reduced cost of risk
 - >>> Operating expense rationalisation

13 March 2011 FYE 2011 Results Presentation Access Bank plc

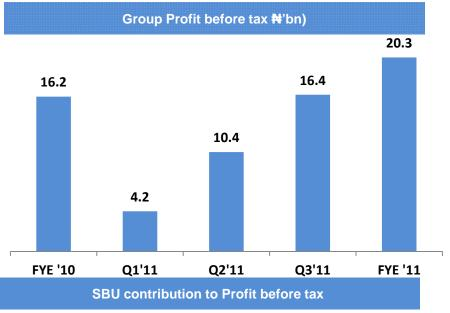
Net Credit Losses exacerbated by re-instatement of General Loan Loss Provision

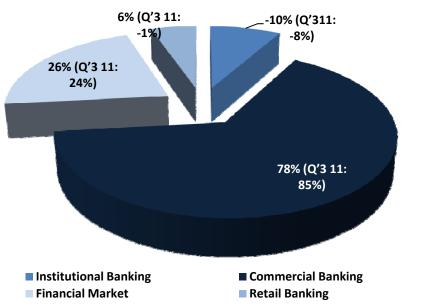


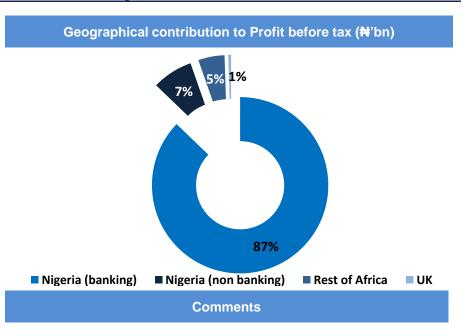
Comments

- >>> Loan impairment expense ratio of 1.8%, FYE 2010 (1%)
- >>> Net provision for credit losses was \(\frac{\text{\text{\text{\text{\text{\text{P}}}}}}{9.2}\) billion in FYE 2011
 - >>> General Provision: \(\frac{\text{\tiny{\text{\tiny{\tinit}\text{\te}\text{\texi}\text{\texitilex{\text{\tex{\texit{\texi{\texi{\texi{\texi{\texi}\texi{\texi{\texi{\texi{\texi{\texi{\texi{\texi{\texi{\texi{\texi}\texi{\texi{\texi{\texi{\
 - >>> Specific provision: ₩16.3 billion.
 - >>> Provision no longer required: ₩12.4 billion.
- >>> Cost of risk will be reduced In 2012
- >>> Enhancement of quality of our loan book with focus on top end Corporates for credit expansion,

SBU and Geographical contribution analysis







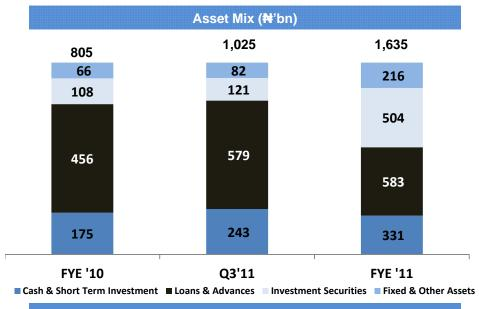
- Commercial banking business continued its strong showing in 2011 accounting of 78% of profit, Financial markets business contributed 26% of profits, whilst our Retail banking continued steady growth accounting for 6% of profits
- >>> The performance of our institutional banking business was constrained by impairment charges albeit a significant improvement on 2010
- Aggregate contribution of subsidiaries was positive in 2011 (6 subsidiaries are profitable; 4 booked losses)

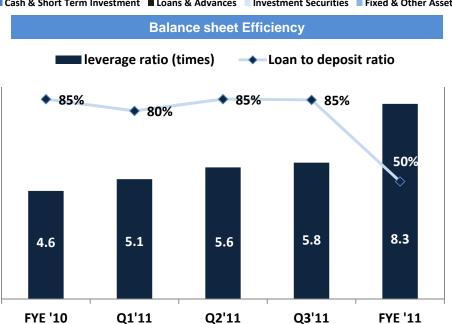
Group Balance Sheet

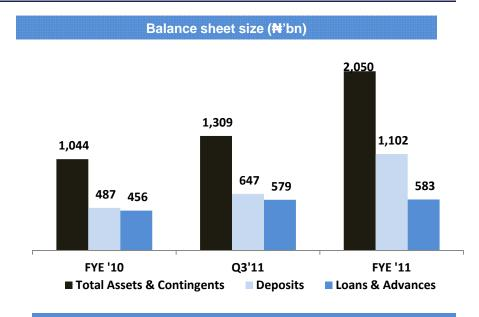
Naira (million)	Group	Group	YoY	Bank	Bank	YoY
	FYE 2011	FYE, 2010	% Change	FYE 2011	FYE 2010	% Change
Liquid Assets*	835,204	274,647	204	288,735	208,878	38
Loans & Advances**	583,102	455,552	28	493,311	428,606	15
Other Assets	129,466	33,298	289	52,963	31,550	68
Investment in Subsidiaries	-	-		80,400	24,261	231
Investment Properties	16,097	12,943	24	12,417	12,943	(4)
Fixed Asset	67,599	25,658	163	16,994	19,769	(14)
Goodwill	3,278	2,725	20	1,146	953	20
Total Assets	1,634,747	804,824	103	945,967	726,961	30
Deposits	1,102,328	486,926	126	522,600	440,542	19
On Lending	29,144	22,686	28	29,144	22,686	28
Other Liabilities	306,233	119,842	156	208,387	81,228	157
Equity	197,042	175,370	12	185,836	182,505	2
Total Liabilities	1,634,747	804,824	103	945,967	726,961	30
Off Balance Sheet	414,982	238,881	74	231,818	194,452	19
Balance Sheet Size	2,049,729	1,043,705	96	1,177,785	921,413	28

^{*} Liquid Asset includes Cash and short term fund, Investment Securities and Placement with other banks
** Loans and Advances includes Loans & Advances, On-lending facilities and Advances under finance lease

Conservative Balance Sheet structure well positioned for future growth








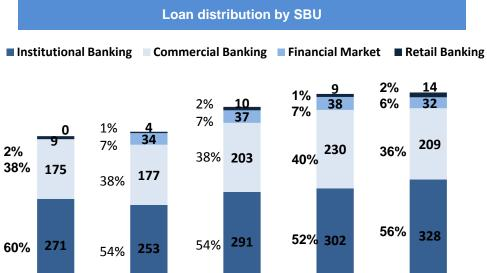
Comments

- >>> Strong inorganic growth in Balance Sheet
- >>> Deposit growth of 70% QoQ and 126% YoY
- Conservative and Liquid Balance Sheet of 72% and Loan to deposit ratio of 50%
- Sustained balance sheet efficiency remains a priority of the bank in order to enhance profitability.
- >>> Deposit base benefitting from retail diversification

Our Loan book remains well diversified across sectors and business segment

EVE 2111 Results Presentation



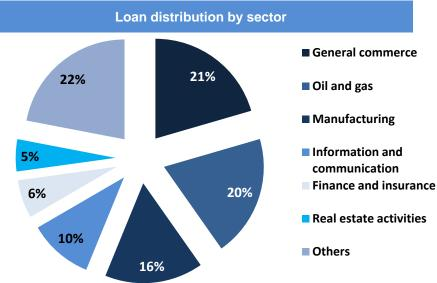


Q2'11

Q3'11

18 FYE '10 March 2012

Q1'11

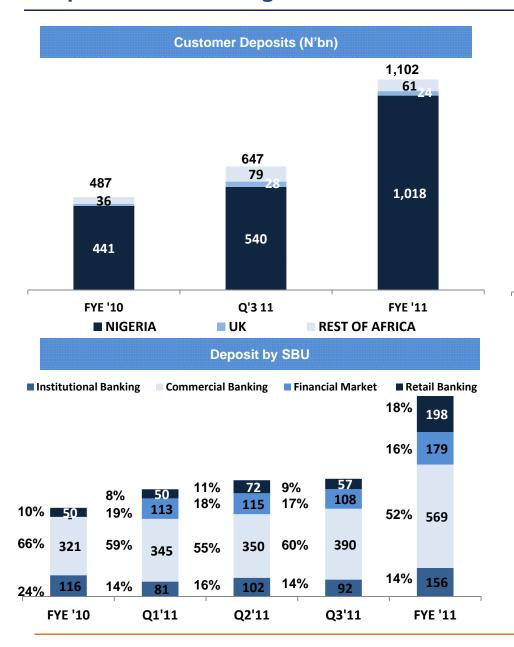


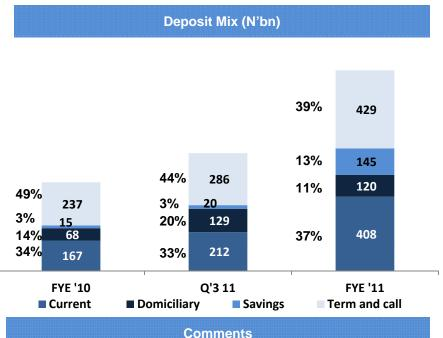
****Included in others are: Construction, Government, General, Agriculture, Education, Transportation, Power, Capital Market, General e.t.c

Comments

- Seneral Commerce (21%), Oil & Gas (20%), Manufacturing (16%), Information & Communication (10%) account for the largest proportion of our loan book.
- >>> 28% YoY growth in total net loans after AMCON sales
 - >>> Loan growth was however flat quarter on quarter
 - >>> AMCON Loan sales in FYE 2011 of ₩165 billion
 - Subsidiaries now account for 15% (FYE'2010: 6%) of the Group loan book.

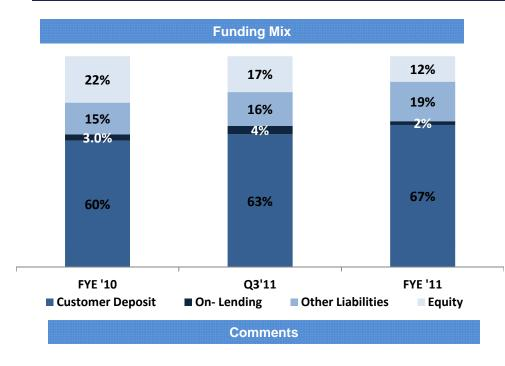
Acquisition has strengthened the diversification of funds and improved deposit mix

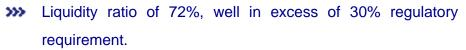




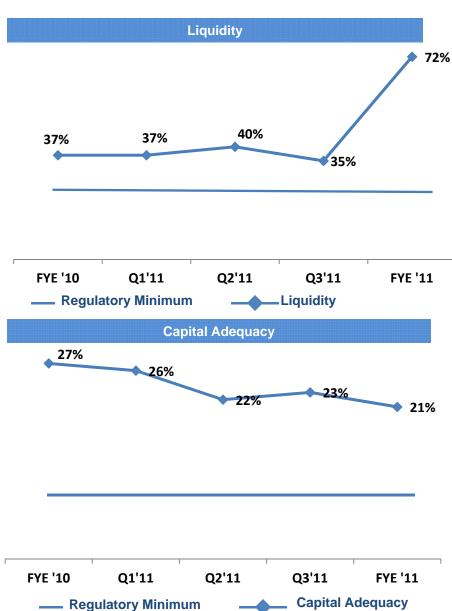
- More diversified and stable sources of funding from acquired business
- >>> Low cost deposit now account for 61% of total deposit compared to 53% in Q3, 2011.
- >>> Significant increase in retail type deposit of the bank
- Focus will continue to be on low cost liability generation
- >>> Leveraging our balance sheet via cheap retail deposits gives significant scope for loan growth

Capital and Liquidity still adequate following acquisition

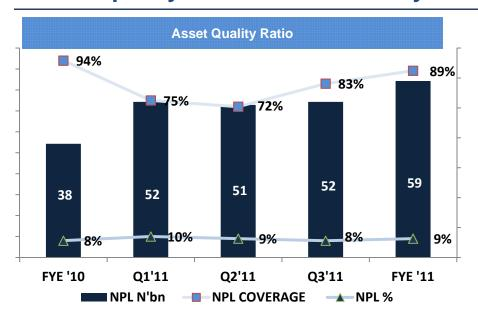


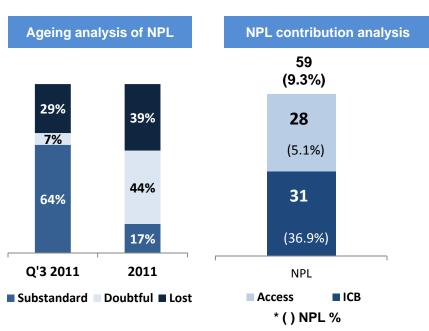


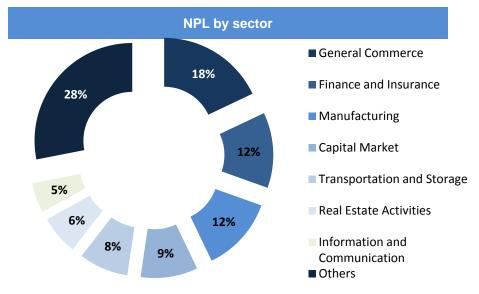
- Street.
 Group treasury function improving efficiency of our balance sheet.
- >>> Our capital position, stable funding and liquidity base continue to ensure that we grow optimally.



Asset quality metrics worsened by ICB acquisition







****Included in others are: Construction, General, Oil & Gas, Education, Agriculture e.t.c

Comments

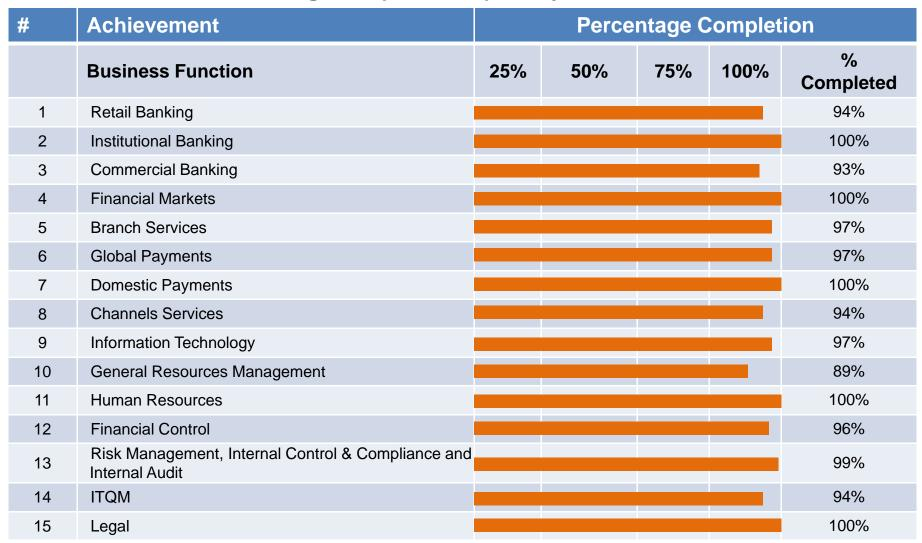
- >>> Access Bank pre combination NPL stood at 4.3%
- Conservative approach to write off extensive risk review conducted
- NPL ratio will be brought down to pre-consolidation level when we book sales to AMCON and write off fully provisioned loans
- >>> Coverage Ratio of 89%, up from 83% in Q3
- Focused recovery of written off loans will boost 2012 earnings

Agenda

- >>> About Access Bank
- >>> Operating Context
- >>> 2011 Financial Performance Review
- >>> Update on Business Combination
- >>> Outlook For 2012

Business Combination Progress Update – Key Accomplishments

Significant progress has been made in the Integration Execution across each business function. Percentage completion of pre-Day 1 activities are as follows:



Plans for Intercontinental Subsidiaries

Intercontinental Bank Ghana

To merge with Access Bank Ghana under the scheme of arrangement, surviving entity will be Access Bank Ghana

Associated Discount House

Bank's interest will be retained and company repositioned to rank amongst the top 2 discount houses in Nigeria

Intercontinental Bank UK
Blue Microfinance
Intercontinental Homes & Savings

Divest entire holding in these subsidiaries

Intercontinental WAPIC
Intercontinental Life Assurance
Intercontinental WAPIC Ghana
Intercontinental Properties

Reposition and divest through a scheme of arrangement

Intercontinental Securities,
Intercontinental Finance & Investment
Intercontinental Trustees
Intercontinental Registrar
Intercontinental Capital markets

Wind up respective businesses, Companies unable to function as going concerns given their current financial conditions

Agenda

- >>> About Access Bank
- >>> Operating Context
- >>> 2011 Financial Performance Review
- >>> Update on Business Combination
- >>> Outlook For 2012

Outlook for 2012

- >>> Drive the cost synergies from the merger to improve the Bank's profitability
- >>> Optimise the acquired customer base to drive transaction banking income
- >>> Deploy our 21st Century service delivery model
- >>> Improve service delivery across our branch network
- >>> Grow our low cost deposit by leveraging on our Retail customer base
- >>> Grow market share of top Corporates
- >>> Boost earnings through loan recovery
- >>> Execute 5 Sub national bond mandates
- >>> Harness opportunities in the Agricultural and Power sector
- >>> Strengthen Brand and Corporate Identity

>>> PRIZE WORTHY



Access Bank Plc FT/IFC 2011 Sustainable Bank of The Year

(Africa and The Middle East)



Disclaimer

The information presented herein is based on sources which Access Bank Plc (the "Bank") regards dependable. This presentation may contain forward looking statements.

These statements concern or may affect future matters, such as the Bank's economic results, business plans and strategies, and are based upon the current expectations of the directors. They are subject to a number of risks and uncertainties that might cause actual results and events to differ materially from the expectations expressed in or implied by such forward looking statements. Factors that could cause or contribute to differences in current expectations include, but are not limited to, regulatory developments, competitive conditions, technological developments and general economic conditions. The Bank assumes no responsibility to update any of the forward looking statements contained in this presentation.

The information should not be interpreted as advice to customers on the purchase or sale of specific financial instruments. Access Bank Plc bears no responsibility in any instance for loss which may result from reliance on the Information.

Access Bank Plc hold copyright to the Information, unless expressly indicated otherwise or this is self-evident from its nature. Written permission from Access Bank Plc is required to republish the information on Access Bank or to distribute or copy such information. This shall apply regardless of the purpose for which it is to be republished, copied or distributed. Access Bank Plc's customers may, however, retain the Information for their private use.

Transactions with financial instruments by their very nature involve high risk. Historical price changes are not necessarily an indication of future price trends. Investors are encouraged to acquire general information from Access Bank Plc or other expert advisors concerning securities trading, investment issues, taxation etc in connection with securities transactions.

The Information contained in this presentation is subject to, and must be read in conjunction with, all other publicly available information, including, where relevant any fuller disclosure document published by the Bank. Any person at any time acquiring the securities must do so only on the basis of such person's own judgment as to the merits of the suitability of the securities for its purposes and only on such information as is contained in public information having taken all such professional or other advice as it considers necessary or appropriate in the circumstances and not in reliance on the information contained herein. The information is not tailored for any particular investor and does not constitute individual investment advice.